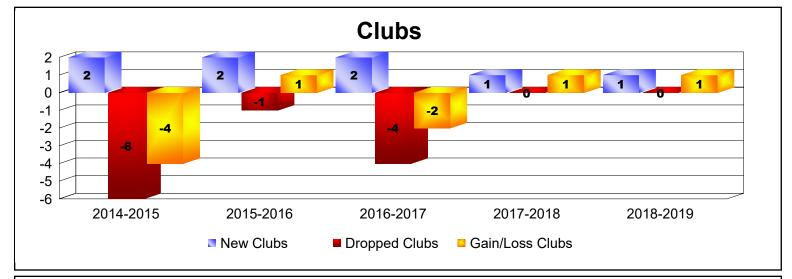
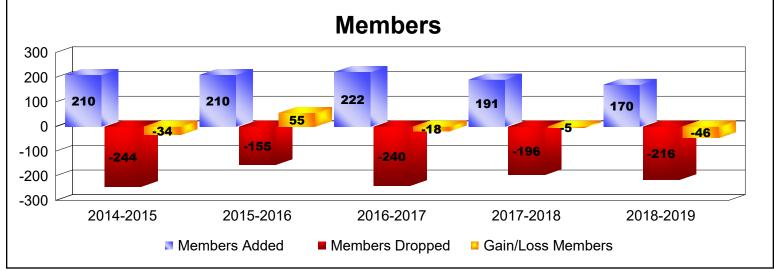
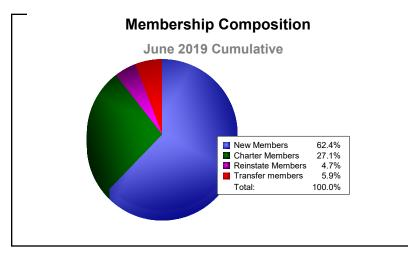
District 2 A3

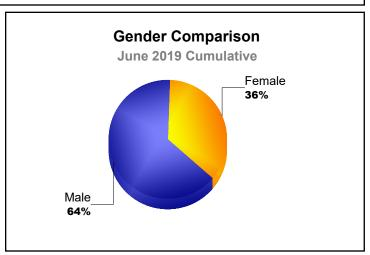
As of June 2019 Cumulative

| Year | New Clubs | Dropped Clubs | Gain/ Loss Clubs | New Members | Charter Members | Reinstate Members | Transfer Members | Total Member Added | Total Members Dropped | Gain/ Loss Members |
|-----------|--------------|------------------|------------------------|----------------|--------------------|----------------------|---------------------|--------------------------|-----------------------------|--------------------------|
| 2014-2015 | 2 | -6 | -4 | 126 | 77 | 1 | 6 | 210 | -244 | -34 |
| 2015-2016 | 2 | -1 | 1 | 132 | 62 | 12 | 4 | 210 | -155 | 55 |
| 2016-2017 | 2 | -4 | -2 | 146 | 58 | 7 | 11 | 222 | -240 | -18 |
| 2017-2018 | 1 | 0 | 1 | 144 | 32 | 8 | 7 | 191 | -196 | -5 |
| 2018-2019 | 1 | 0 | 1 | 106 | 46 | 8 | 10 | 170 | -216 | -46 |
| Average | 2 | -2 | -1 | 131 | 55 | 7 | 8 | 201 | -210 | -10 |









MBR0065 Page 1 of 1 10/23/2019 1:29:16PM